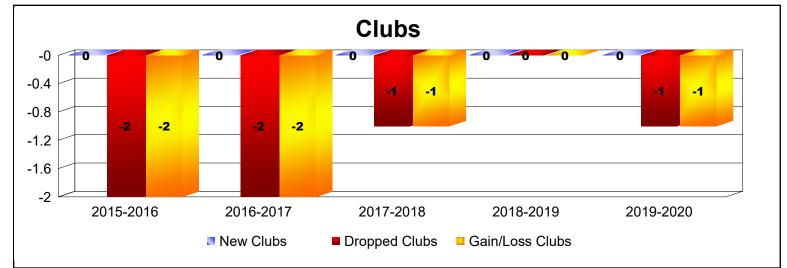
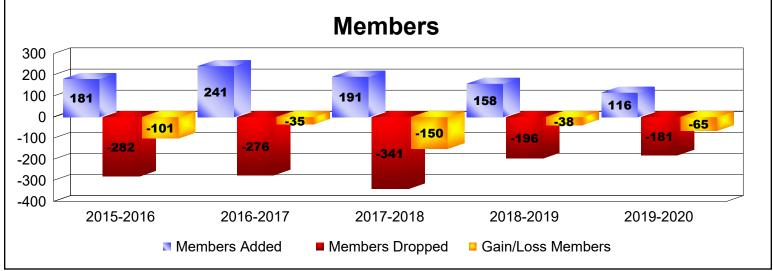
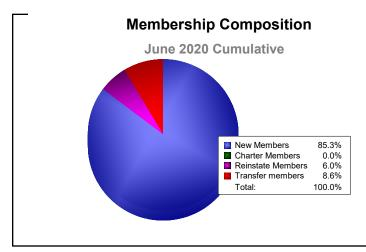
## **District C 1 ALBERTA**

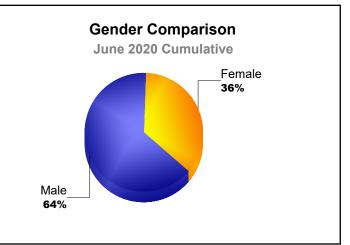
## As of June 2020 Cumulative

Year	New Clubs	Dropped Clubs	Gain/ Loss Clubs	New Members	Charter Members	Reinstate Members	Transfer Members	Total Member Added	Total Members Dropped	Gain/ Loss Members
2015-2016	0	-2	-2	158	3	6	14	181	-282	-101
2016-2017	0	-2	-2	200	7	21	13	241	-276	-35
2017-2018	0	-1	-1	161	1	6	23	191	-341	-150
2018-2019	0	0	0	141	0	10	7	158	-196	-38
2019-2020	0	-1	-1	99	0	7	10	116	-181	-65
Average	0	-1	-1	152	2	10	13	177	-255	-78

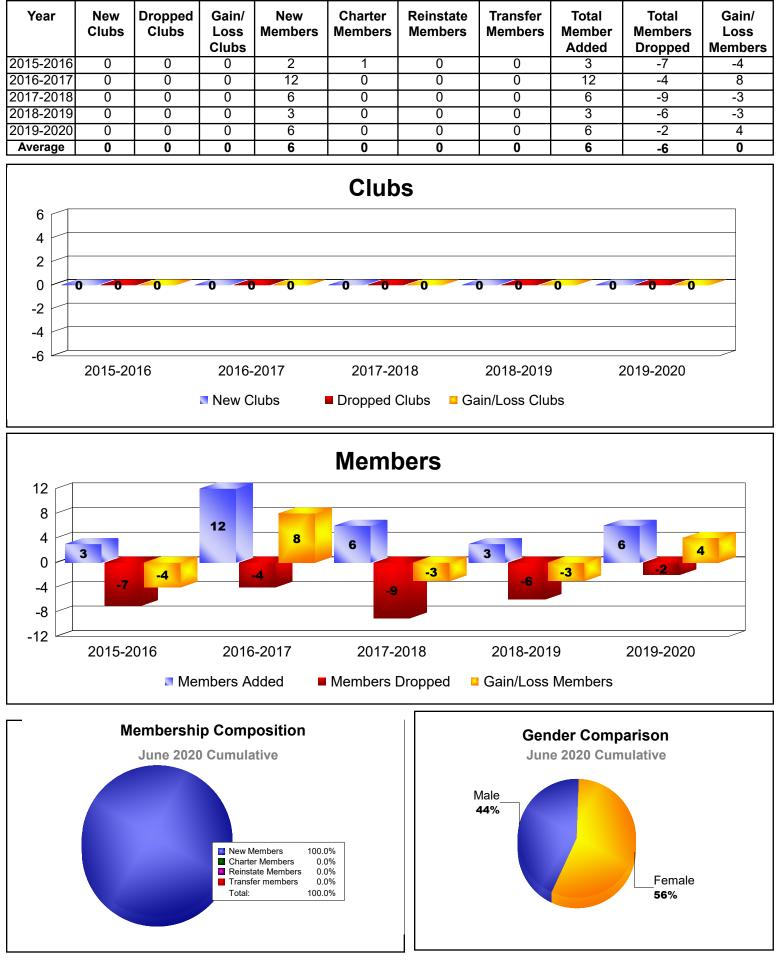








## **District C 1 BRITISH COLUMBIA**



## **District C 1 NORTHWEST TERRITORIES**

